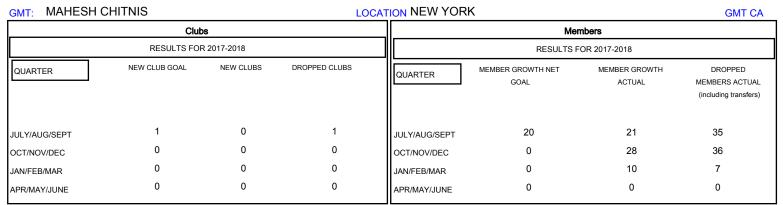
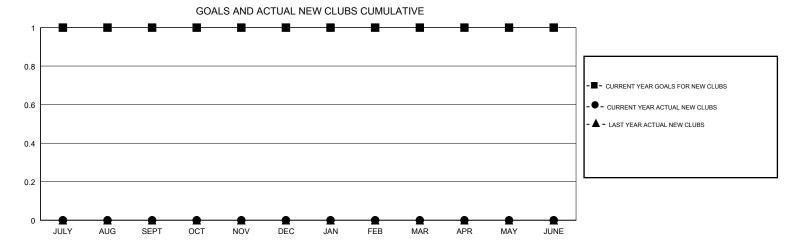


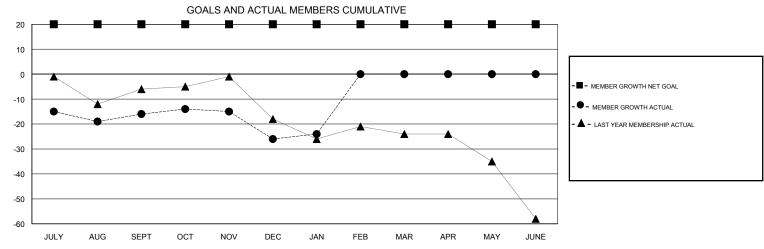
MONTHLY MEMBERSHIP PROGRESS REPORT

District 20 O

Results as of: 01/31/2018







DROPPED CLUBS: 1 DROPPED MEMBERS		24 CLUBS OF 54 ADDED 1 OR MORE NEW MEMBERS	GENDER DISTRIBUTION MALE 945 (63.64%) FEMALE 540 (36.36%) Women Percentage Fiscal Year Goal: 40%	
DECEASED	18	CLICK HERE FOR CUMULATIVE MEMBERSHIP DATA	TOTAL FAMILY UNIT MEMBERS	380
CLUB CANCELLED	0			
OTHER	60		FAMILY MEMBERS PAYING HALF DUES	200
TOTAL	78		1	